STAT!Ref EvidenceAlerts

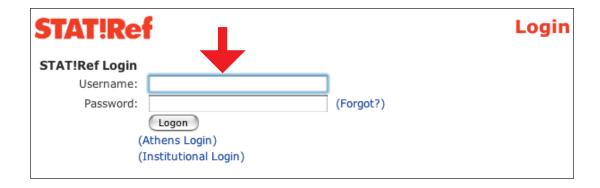
The STAT!Ref Evidence Alerts System provides e-mail delivery and access to evidence-based medicine (EBM) information from current research of over 130 premier clinical journals. The STAT!Ref Evidence Alerts System works with McMaster University (McMaster PLUS) delivering pre-rated EBM alerts that are qualified, then rated for clinical relevance and newsworthiness by a panel of practicing physicians.

Choose from a range of healthcare disciplines delivering relevant and meaningful EBM information focused on your healthcare interests.

How to set up STAT!Ref Evidence Alerts

1. Log in to STAT!Ref as your normally do.

If you can't log in to STAT!Ref, please check with your librarian.



2. Click on the Preferences tab.



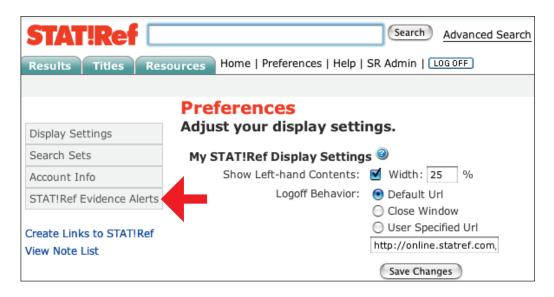
3. Type your e-mail address in the appropriate box. Click "No, I want to create My STAT!Ref account" radio button. Then click the OK button.

STAT!Ref	Search Advanced Search
Results Titles Resources Home Preference	es Help SR Admin LOG OFF
Preferences My STAT!Ref Preferences let you cus now!	tomize your search experience. Sign up
Signing up for a My STAT!Ref account will allow you to easy, confidential, and completely FREE! For more info	
What is your email address? Email Address:	
Do you have a My STAT!Ref Password?	
No, I want to create a My STAT!Ref account	
O Yes, I have a password:	② (Forgot?)
Remember not profile on this computer OK	

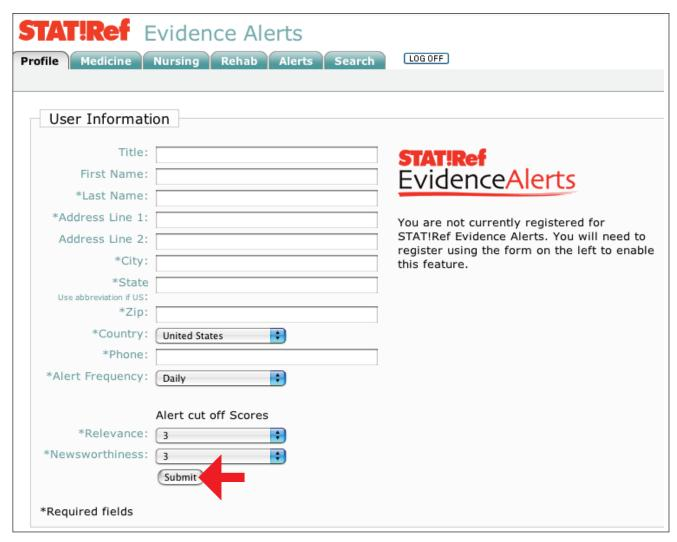
4. User Name: type your first name. Enter a password. Click on "Create Account".

STAT!Ref		Search	Advanced Search
Results Titles Resource	S Home Preferences Help SR	Admin 🕒	OG OFF
Preferences Complete the form be	elow to activate your acc	ount.	
User Name			
Email Address:			
First Name:			
Password			
New Password:			
Retype Password:			
Create Account Remembe	r my profile on this computer		

5. Click on STAT!Ref Evidence Alerts.



6. Fill out the profile. Click Submit button.



STAT!Ref the premier healthcare e-source • www.statref.com • 800-901-5494 • 307-733-5494

7. Click on the Medicine, Nursing or Rehab tab. Select your discipline.

(Use ctrl-click to select multiple disciplines.)

Click the Apply Alerts button.



8. Log off.

You are now registered and will be receiving alerts in selected disciplines.